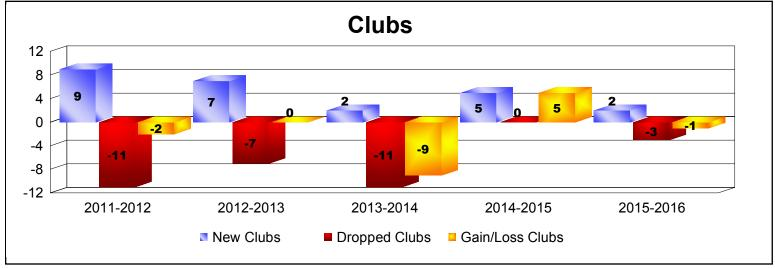
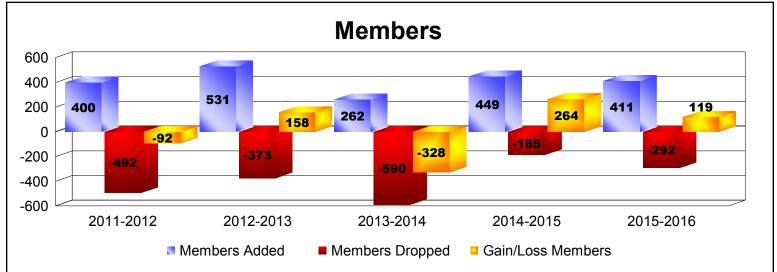
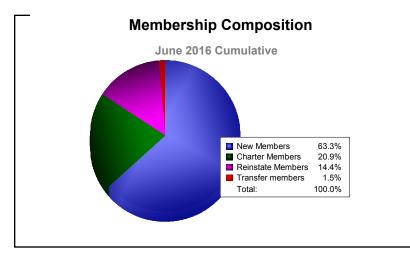
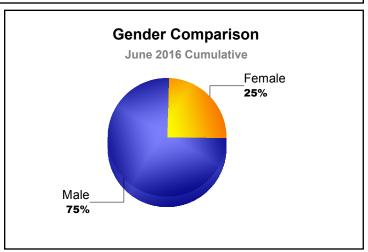
District 306 A1 As of June 2016 Cumulative

Year	New Clubs	Dropped Clubs	Gain/ Loss Clubs	New Members	Charter Members	Reinstate Members	Transfer Members	Total Member Added	Total Members Dropped	Gain/ Loss Members
2011-2012	9	-11	-2	139	208	48	5	400	-492	-92
2012-2013	7	-7	0	258	191	76	6	531	-373	158
2013-2014	2	-11	-9	87	83	75	17	262	-590	-328
2014-2015	5	0	5	255	168	19	7	449	-185	264
2015-2016	2	-3	-1	260	86	59	6	411	-292	119
Average	5	-6	-1	200	147	55	8	411	-386	24









MBR0065 Page 1 of 1 9/15/2016 10:44:14AM